



Stately surroundings and a royal vista: the Buckingham Suite provides a view of the iconic Wellington Arch and magnificent accommodation, including a luxurious Super King-sized bed. Guests are greeted by a long, mahogany-lined entrance hall leading to a separate living and dining room, luxuriously decorated with hand-stencilled wood panelling and spacious enough to entertain up to six guests for dinner or eight for cocktails.

Buckingham Suites can be extended into three-bedroom suites.



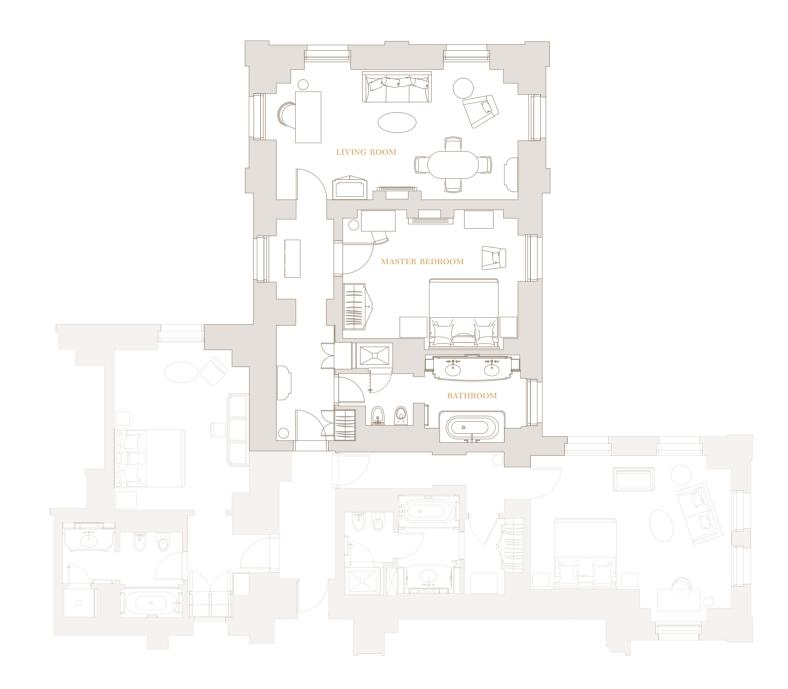






### 1 BEDROOM CONFIGURATION

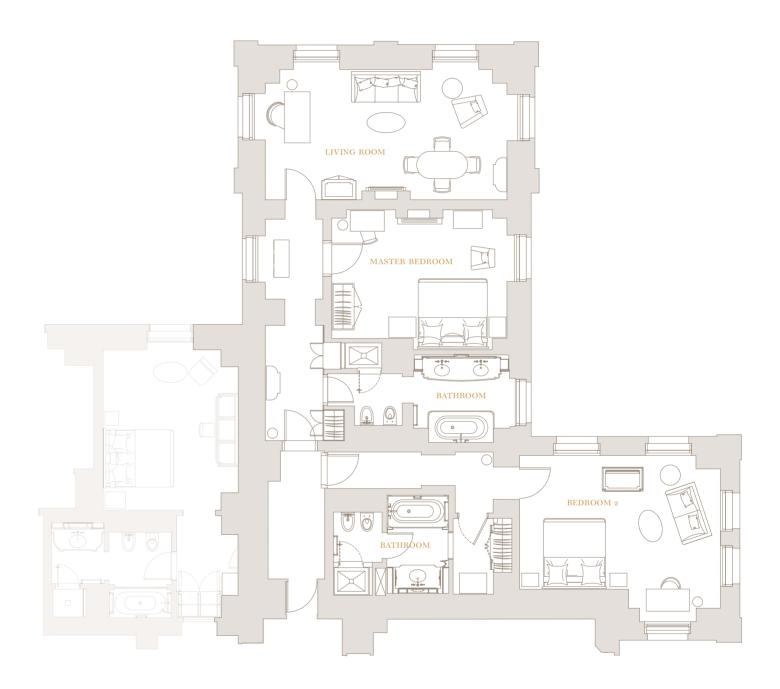
FEATURES	
Size	Up to 71 sq m (764 sq ft)
Оссирансу	Up to 2 adults and 1 child, or 3 adults
Bed	Super King sized
Bathroom	Walk-in shower and bathtub
Connecting Room	Available upon request
Views	Wellington Arch



Example only, exact floor plans may vary

### 2 BEDROOM CONFIGURATION

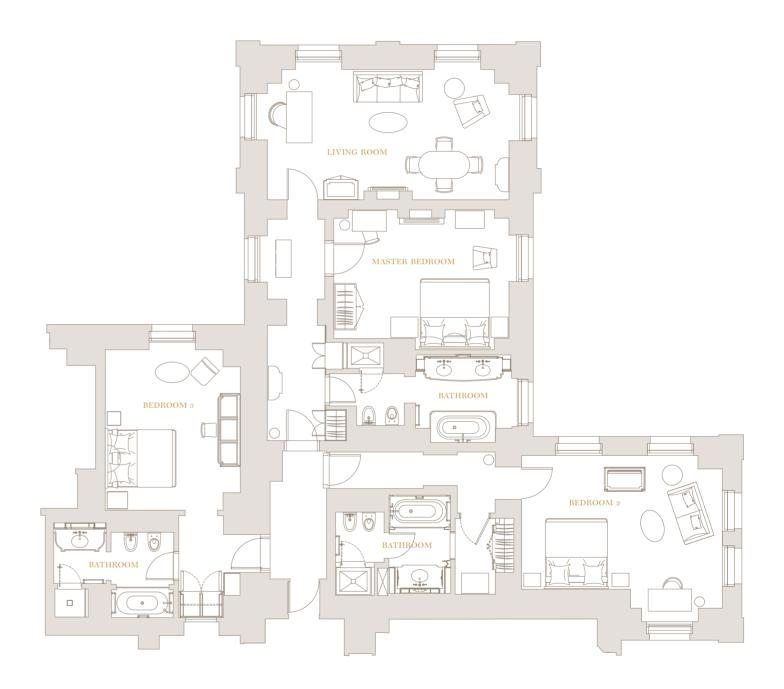
	FEATURES
Size	Up to 116 sq m (1,248 sq ft)
Occupancy	Up to 6 guests
Bed	Super King sized in 1st bedroom, King in 2nd bedroom
Bathroom	Walk-in shower and bathtub
Connecting Room	Available upon request
Views	Wellington Arch



Example only, exact floor plans may vary

### 3 BEDROOM CONFIGURATION

FEATURES	
Size	Up to 162 sq m (1,744 sq ft)
Оссирапсу	Up to 9 guests
Bed	Super King sized in 1st bedroom, King in 2nd bedroom, King in 3rd bedroom
Bathroom	Walk-in shower and bathtub
Views	Wellington Arch



Example only, exact floor plans may vary